BATTERY DATA SHEET






DRY | CONVENTIONAL

REF BB14A-A2





TECHNOLOGY

- Lead acid dry charged construction (absorbed acid)
- · No acid in cells, must be filled with acid before use
- 6 & 12V batteries

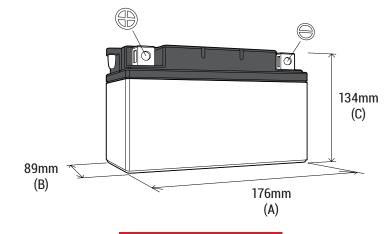
FEATURES

- Upright installation only
- · Has to be checked periodically and refilled with water if necessary
- · Internal gas emission through venting hole
- Handle with care to prevent acid spillage
- Regular life duration
- · Does not need to be recharged while stocked

DIMENSIONS

Length (A): Width (B): Container height: Total height (C):

134±2mm 89±2mm 176±2mm 176±2mm



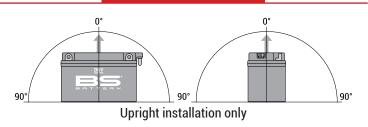
UPGRADE FOR

WEIGHT

Battery (with acid):

Approx 4.75kg

MOUNTING ANGLE



TOP

