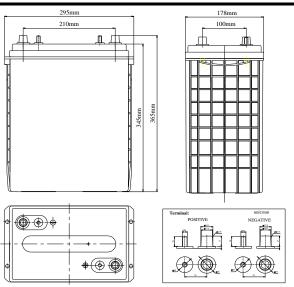


Specifications

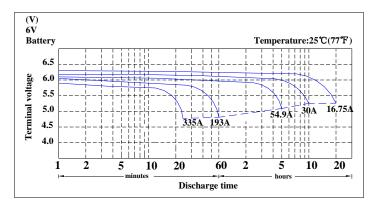
No	minal Voltage	6V		
Rated Cap	pacity (20 hour rate)	335AH		
	Total Height (with terminals)	365mm(14.37inches)		
Dimension	Height	345mm(13.58inches)		
	Length	295mm(11.61inches)		
	Width	178mm(7.01inches)		
	Weight	Approx. 46.7kg (102.96Ibs)		

Characteristics

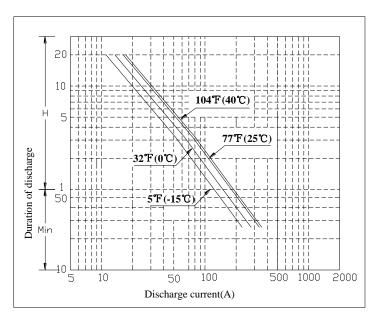
,,,,,,,,,,,,,,,,,,,,,,,,,,,,,,,,,,,,,,,	150105					
		20 hour ra	335AH			
Capacity 77 F (25℃)		10 hour ra	300AH			
		5 hour ra	274AH			
Internal l	Resistance	Full charg	1.6mΩ			
Capacity affected by Temperature (20 hour rate)		104°F (40°C	102%			
		77°F (25°C)	100%			
		32 T (0℃)	85%			
		5°F(-15°C)	65%			
Self-Discharge 77°F (25°C)		Capacity a	91%			
		Capacity a	82%			
		Capacity a	64%			
Standard	Terminal	DT				
	ischarge 7 T (25℃)	2000A (5s)				
R	eserve Capacit	ty	@ 25Amps	751Min		
(Minutes	s to 5.25V at 80	°F(27°C)	@ 75Amps	184Min		
Charging (Constant	Cycle	Initial Charging Current 67A Or Small 7.25V~7.45V/77*F(25°C)				
Voltage)	Float	6.8V~6.9V/77°F (25°C)				



Discharge characteristics $77^{\circ}F(25^{\circ}C)$



Duration of discharge vs. Discharge current



Constant Current Discharge Rating Amperes @ 77 °F (25°C)

Cut off voltage V/cell	30M	45M	1H	2Н	3Н	5H	8H	10H	12H	20Н	24H
1.75V	301.5	222.6	184.3	102.4	75.9	53.2	36.4	30.0	25.7	16.8	14.0



FULLRIVER