

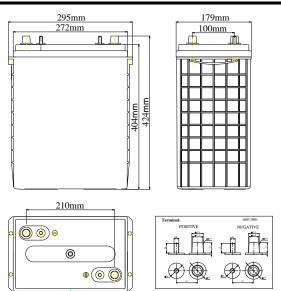
#### **Specifications**

No	minal Voltage	6V		
Rated Ca	pacity (20 hour rate)	415AH		
	Total Height (with terminals)	424mm(16.69inches)		
Dimension	Height	404mm(15.90inches) 295mm(11.61inches)		
	Length			
	Width	179mm(7.05inches)		
	Weight	Approx. 55.7 kg ( 122.8 Ibs)		

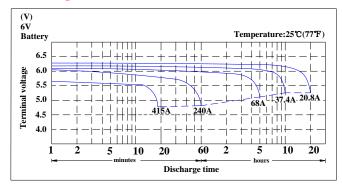
#### Characteristics

G	•	20 hour ra	415AH				
-	acity	10 hour ra	374AH				
77°F(25°C)		5 hour ra	340AH				
Internal l	Resistance	Full charge	1.6mΩ				
Capacity affected by Temperature (20 hour rate)		104°F(40°C	102%				
		77°F(25°C)	100%				
		32°F(0°C)		85%			
		5°F(-15°C)	65%				
Self-Discharge 77下(25℃)		Capacity a	91%				
		Capacity a	82%				
		Capacity a	64%				
Standard	Terminal	DT					
Max. Discharge Current 77°F(25°C)		2000A (5s)					
F	Reserve Capaci	ty	@ 25Amps	885Min			
(Minutes to 5.25V at 80°F (27°C)			@ 75Amps	229Min			
Charging	Cycle	Initial Charging Current 80A Or Small					
(Constant	Cycle	7.25V~7.45V/77°F(25°C)					
Voltage)	Float	6.8V~6.9V/77F(25°C)					

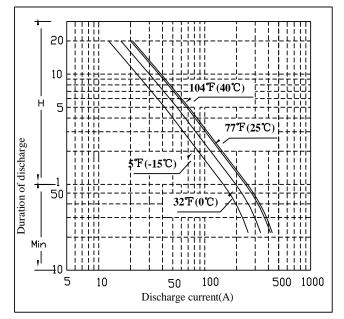
# AGM Technology VRLA Battery



### Discharge characteristics 77°F (25°C)



## Duration of discharge vs. Discharge current



# Constant Current Discharge Rating Amperes @ 77 °F (25°C)

**FULLRIVER** 

Cut off voltage V/cell	30M	45M	1H	2H	3Н	5H	8H	10H	12H	20H	24H
1.75V	386.6	285.0	231.5	123.4	93.9	65.9	45.1	37.4	31.8	20.8	17.4



#### DC BATTERIES

This information is generally descriptive only and is not intended to make or imply any representation, guarantee or warranty with respect to any cells and batteries. Cell and battery designs/specification are subject to modification without notice. Contact Fullriver for the latest information.